West Dunbartonshire
Health & Social Care Partnership

# Public Performance Report

# **July-September 2019**

# Our vision: Improving lives with the people of West Dunbartonshire

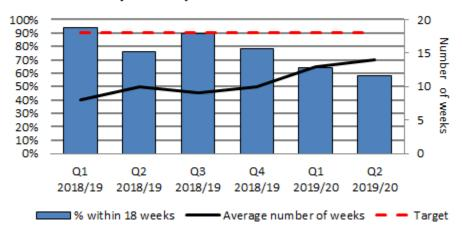
Welcome to West Dunbartonshire Health and Social Care Partnership's second Public Performance Report for 2019/20.

## **Our Strategic Priorities:**

- Early Intervention
- Access
- Resilience
- Assets
- Inequalities

## **Supporting Children and Families**

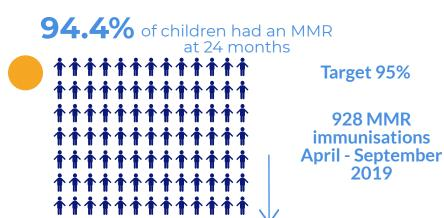
#### Child and Adolescent Mental Health Service (CAMHS) Referral to Treatment

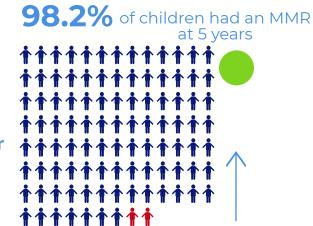


- 116 referrals
- 58% started treatment
   within 18 weeks
- Average wait 14 weeks

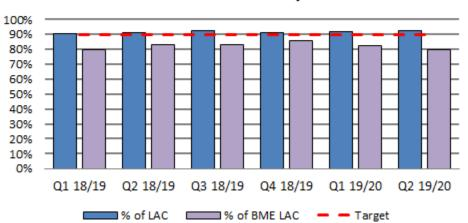
The proportion of children and young people receiving treatment within 18 weeks has seen a drop from 64% in June 2019 to 58% in September 2019 and the average waiting time has increased from 13 to 14 weeks. Although this is within the 18 week target timescale, the longest wait has risen from 43 weeks at June to 53 weeks in September. The prioritisation of the increasing number of urgent referrals has resulted in some children and young people with less urgent needs experiencing longer waits.


Child and Adolescent Mental Health Services across Greater Glasgow and Clyde, and indeed Scotland, have experienced a growth in demand. Referrals in West Dunbartonshire were 29% higher in July to September 2019 than in the same period in 2018.






# Percentage of looked after children looked after in the community





465 of the 503 looked after children (92.4%) are being looked after in the community. 12 of the 15 looked after children (80%) who were from Black Minority Ethnic (BME) communities were looked after in the community. As part of our local Equalities Indicators we continue to monitor that the number of Black Minority Ethnic (BME) children who are looked after are being looked after within the community in a similar proportion. As the number of BME looked after children within West Dunbartonshire is very low, small changes may mean percentages fluctuate more significantly. Our data continues to show similar trends for BME children as the total looked after children population.





66 referrals April - June 2019

## **Supporting Older People**

The Ministerial Steering Group (MSG) for Health and Community Care is closely monitoring the progress of HSCPs across Scotland in delivering reductions in: delays in hospital discharge; unnecessary hospital admissions; attendances at accident and emergency (A&E); and shifting the balance of care from hospital to community settings. In light of the integration of health and social care services significant improvements in ways of working and efficiencies are expected.

Due to data completeness issues at Health Board level, the HSCP was unable to report all of the Quarter 1 figures in the last performance report. We are pleased to be able to now present this data below along with the latest available data.

#### Quarter 1: April to June 2019

Number of emergency admissions - 18+

2,405 Ort 1 2018/19

2.414 Ort 1 2019/20

2.157 Ort1 2019/20 MSG Target

Number of unplanned acute bed - 18+

17,995 Ort 1 2018/19

18.737 Ort 1 2019/20

15.851 Ort1 2019/20 MSG **Target** 

Number of emergency admissions - 65+

1.192 Otr 1 2018/19

1.180 Otr 1 2019/20

979 Ort 1 2019/20 **Target** 

Number of unplanned acute bed days - 65+

11.877 Ort 1 2019/20

12.980 Qrt 1 2019/20

11.097 Qrt 1 2019/20 Target

#### **July 2019**

Number of emergency admissions - 18+

793 July 2018

July 2019

719 **July 2019** MSG Target

369 July 2018

415 July 2019

Number of emergency admissions - 65+ 326 **July 2019** 

Number of unplanned acute bed days - 65+

5,659 July 2018

6,042 July 2019

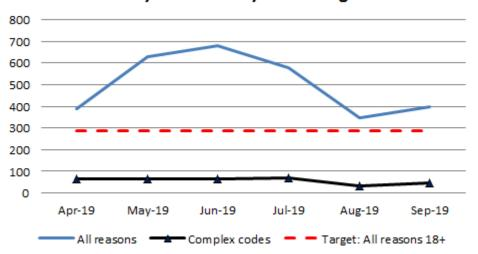
Number of unplanned acute bed days - 18+

5,284 **July 2019** MSG Target 3,892 4.086 July July 2018 2019

3,692 **July 2019 Target** 

**Target** 

#### Bed days lost to delayed discharge 18+



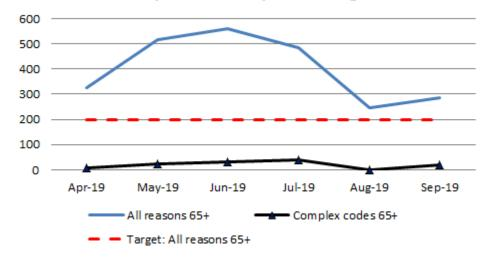
1,320 bed days lost to delayed discharge July to September 2019

376 less than April to June 2019

148 bed days lost to complex delays July to September 2019

53 less than April to June 2019

#### Bed days lost to delayed discharge 65+



1,015 bed days lost to delayed discharge 65+ July to September 2019

386 less than April to June 2019

56 bed days lost to complex delays 65+ July to September 2019

4 less than April to June 2019

11 Delayed
Discharges of 3 days
or more at September
2019 census point
(non-complex)

23 at June 2019 census point





6,743 attendances July to September 2019

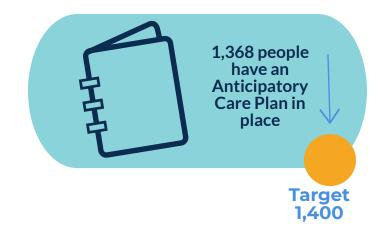
257 more than in April to June 2019





98.5% of carers asked as part of their Adult Carers Support Plan felt able to continue in their caring role





10,708
hours of home care per
week - 287 less than
June 2019

1,439
people receiving
home care - 8 less
than June 2019

97.1%
receiving personal
care - 0.2% less
than June 2019
Target 95%

2,111 people have a Community Alarm/Telecare

36.9% receiving 20 or more visits per week - same as June 2019

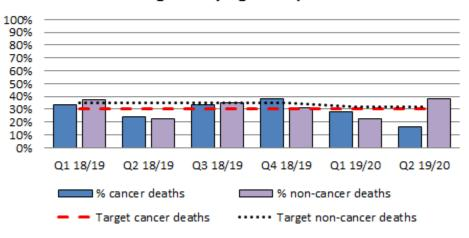




74% of people aged 65 and over with 2 or more emergency admissions in the last year have had an assessment of their needs




#### Percentage of people on the Palliative Care Register dying in hospital



70% of people supported to die at home or in a homely setting

74% Apr-Jun 2019 (Amended January 2020)



Target 232



•

**79%** compliance with Formulary Preferred List

Target 78%

38% of patients seen within

4 weeks for musculoskeletal physiotherapy (MSK) assessment and treatments 1,618 referrals

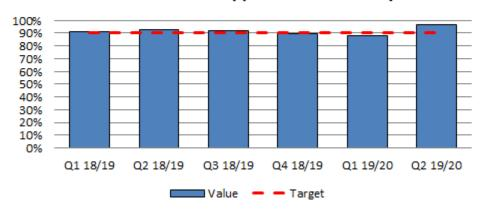


Target 90%



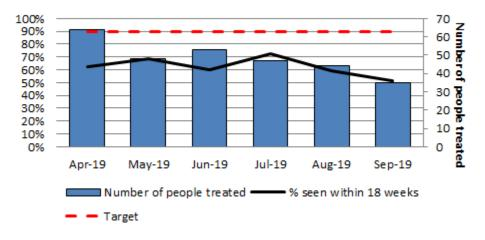
# Supporting Safe, Strong and Involved Communities

#### % people waiting no longer than 3 weeks from referral to appropriate drug or alcohol treatment that supports their recovery





#### % of people who began Psychological Therapies treatment within 18 weeks of referral

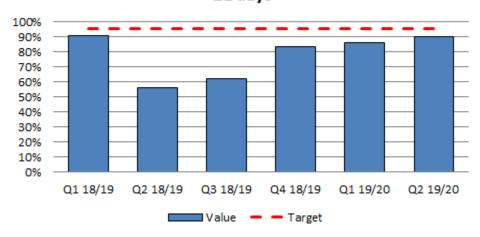


105 patients began treatment July to September 2019

78 patients seen within 18 weeks



## % of Child Protection Case Conferences within 21 days



- 45 children on the Child Protection Register
- 59 Child Protection referrals
- 27 of 30 case conferences within 21 days (90%)



All children on the Child Protection Register have a current risk assessment and care plan

All Adult Support and Protection clients have a current risk assessment and care plan

47 referrals to the Scottish Children's Reporter on offence grounds

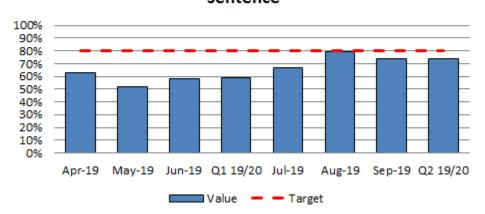
#### % of Criminal Justice Social Work Reports submitted to court by noon on the day prior to calling



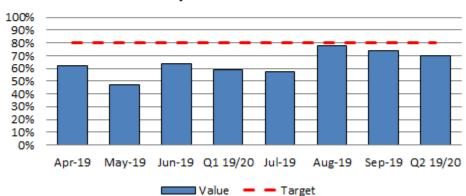


# 67 of 91 (74%) inductions attended on time

#### % of Community Payback Orders attending an induction session within 5 working days of sentence



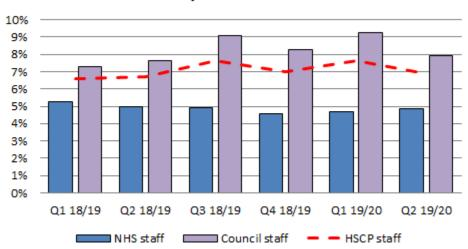
#### % of Unpaid work and other activity requirements commenced within 7 working days of sentence



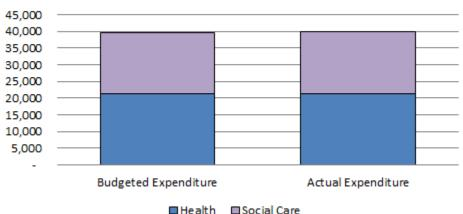


## **Our Organisation**

#### Full Time Equivalent Staff Absence




#### Health and Social Care Net Expenditure £000s -Year to Date









### **Care Inspectorate Reports**

#### Blairvadach Children's House

Blairvadach, one of the HSCP's three children's houses, was recently given an outstanding report by the Care Inspectorate and was graded Excellent (6) for how well the care and support it offers is planned. Leadership, the staff team and how well the service supports people's wellbeing were all graded as Very Good (5).

During the inspection the Inspectorate was able to speak to all of the young people living at Blairvadach and noted that they were 'incredibly impressed with the level of assessment and care planning being undertaken at Blairvadach' and the ownership young people took over their own care plans. All of the young people have their own care plan which they were happy to discuss.

Inspectors cited the Champion's Board, which gives young people in care a voice and a say in key decisions that affect their lives, as a major strength in the house and of the HSCP. The Inspectorate also said that 'the connection between staff decisions and young people's wishes was heartening to observe'.

Staff's commitment to supporting young people's relationships with their family and communities, as well as ensuring that their lives were continuing to move forward were highlighted and the Inspectorate noted the positive culture of school attendance as well as the staff's ability to offer a variety of activities for young people when not in attendance.

Councillor Marie McNair, Chair of WDHSCP Audit Committee, said: "This is an excellent inspection report for the management and staff at Blairvadach. It is very clear the young people are receiving outstanding care and support. This report is testament to the hard work and commitment of our dedicated and committed staff who care passionately about our children and young people. I would like to congratulate everyone at Blairvadach for this contribution to this positive inspection."

Allan Macleod, Vice Chair of WDHSCP Audit Committee, said: "This report recognises the dedication of staff who work together to ensure the young people are heard and are receiving an outstanding quality of care. I am pleased to see the young people being nurtured, and encouraged to lead active and fulfilling lives with the support and guidance of our staff. I would like to thank everyone at Blairvadach for their part in achieving this great report."



For more information on our services and their performance please visit http://www.wdhscp.org.uk/about-us/public-reporting/